

Restricted Lane (Ends) Maple & **Sweet Home** (South Side)

Restricted Lane

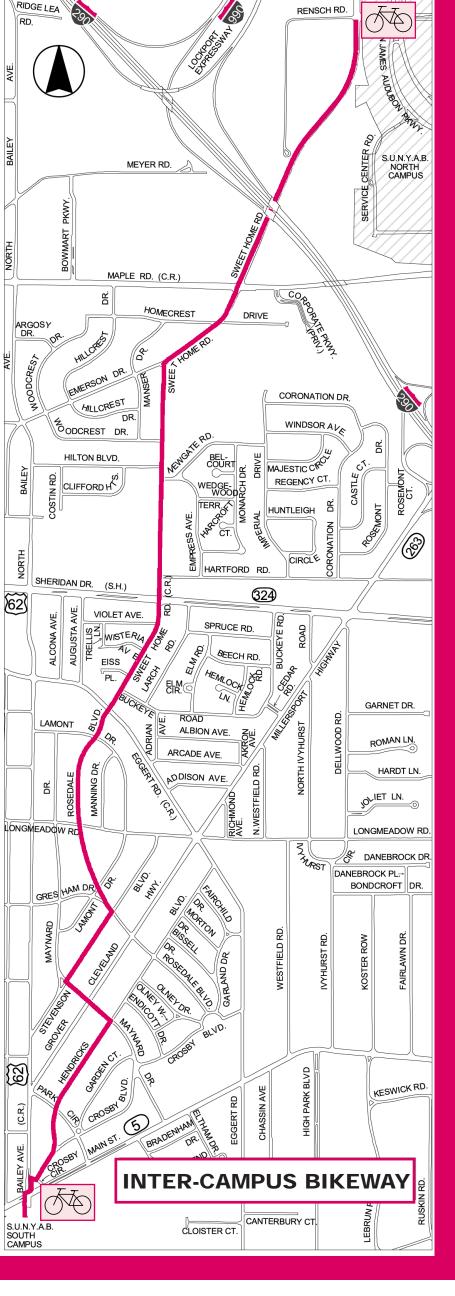
Starts at North Side of Eggert on Sweet Home Rd. **South Lane**

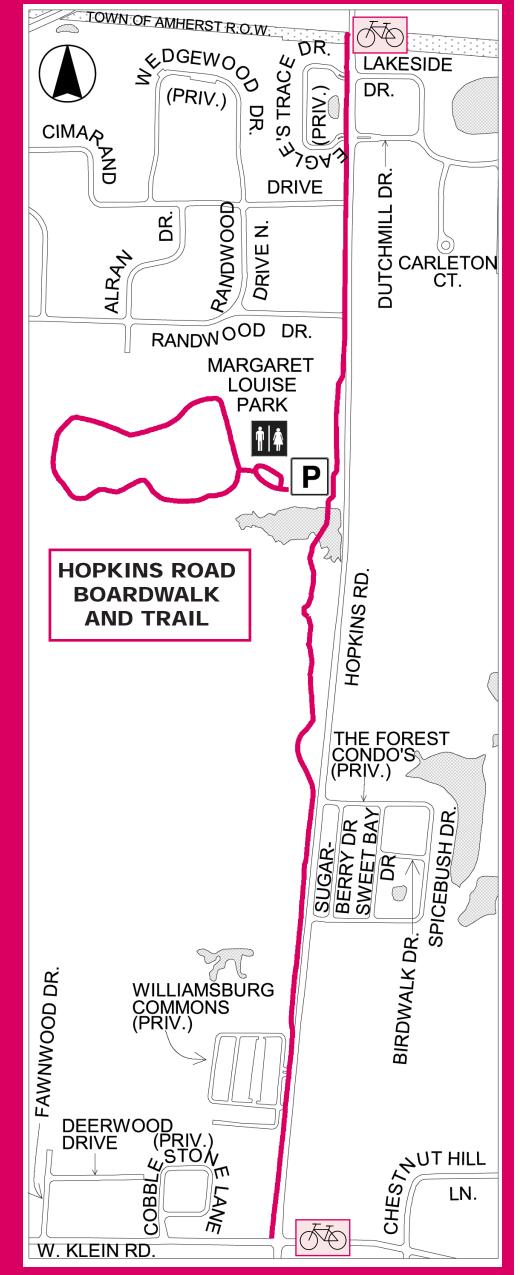
> Right Lane (Bike Only)



7 am to 7 pm April 1 to Nov. 1

S.U.N.Y.A.B. Inter-Campus Bikeway Start and end of bike route is at the southwest corner of Main **Street and Bailey Heading north it** crosses Main St., Ave. to Crosby (left, northeast) to ndricks Blvd., then (left, north) to Maynard Dr., left Maynard Dr. to Stevenson Blvd., then right (northeast) to Rosedale Blvd., on Rosedale Blvd. to Eggert Rd. Then at of Eggert Rd. and **Sweet Home Road** lane on east side of on south side of Maple Rd. at Sweet route heads north to Rensch Rd. Start and end bike route (North Campus).







Bike & Exercise Paths



Parking



Bike Path Entrances





Emergency Phones



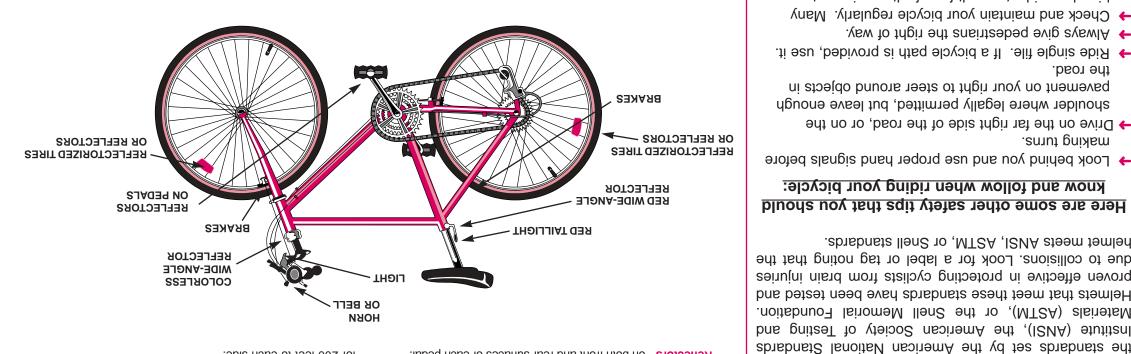
Tennis Courts

Note: Emergency Phone locations are generalized.

AND THE PARTY OF PART	Length:
Amherst Canalway Trail	5.7 Miles
7 minorot Gariaiway maii	0.7 IVIII00
Ellicott Creek Trailway	7.2 Miles
Hopkins Road Boardwalk and Trail	1.3 Miles
I-990 Trailway	0.9 Miles
Inter-Campus Bikeway	3.0 Miles
Walton Woods Path	4.71 Miles
Total of All Bike & Exercise Paths	22.81 Miles

Bike Safety Information Provided by Senator Rath's Office





REQUIRED SAFETY EQUIPMENT

riding at night). This or red taillight in rear must be visible Light - white light visible up to 500 feet to front (required if

100 feet; sirens or whistles are not permitted. Horn or Bell - capable of giving signal audible for at least

evel, clean pavement.

Colorless Wide-angled Reflector - on the front.

Brakes - able to make the braked wheels skid on dry,

Reflectors - on both front and rear surfaces of each pedal.

be colorless or amber on the front wheel amd colorless or Reflectors must be wide-angled, spoke-mounted, and can Reflectorized Tires or Reflectors - on both wheels.

Red Wide-angle Reflector - on the rear of the bike.

Red Taillight - visible from 300 feet to rear (required if rid-

In the case of an accident, helmets protect you by bear-

unavoidable. That is why wearing a helmet while biking is skilled handling of the bicycle, but some accidents are The best defense against bicycle accidents is safe and

Myen choosing a helmet you should buy one that meets

from the trauma that could result in serious injury or death.

ing much of the impact. They protect the skull and brain

way. Make eye contact with motorists.

reflective material on your clothing.

Turn on your headlight if you ride at night.

→ Never hitch a ride onto moving vehicles.

→ Always give pedestrians the right of way.

making turns.

→ Be alert – do not assume that you have the right of traffic. For added safety, use a rear-view mirror.

→ Watch for car doors opening and for cars pulling into

→ When riding after dark, wear something white or wear

control, and don't carry riders unless an attached seat

→ Don't carry anything that interferes with vision or bicycle accidents result from faulty equipment.

→ Check and maintain your bicycle regularly. Many

→ Ride single file. If a bicycle path is provided, use it.

pavement on your right to steer around objects in spoulder where legally permitted, but leave enough

→ Look behind you and use proper hand signals before

know and follow when riding your bicycle:

Here are some other safety tips that you should

→ Drive on the far right side of the road, or on the

helmet meets ANSI, ASTM, or Snell standards.


BIKE SAFETY TIPS

RULES OF THE ROAD

- → When riding a bicycle, the basic traffic laws that apply to the automobile driver also apply to you. That includes stopping at red lights, stop signs or before entering a roadway. Ride as close to the right-hand edge or curb of the road as possible with the flow of traffic. Bicyclists must obey traffic rules; failure to do so is a traffic infraction. Violators could pay a maximum fine of \$100 and face up to 15 days in jail.
- → Children under the age of 14 are required to wear safety helmets when operating bicycles. Police officers may issue appearance tickets to parents or guardians who are present when their children are riding without helmets. Parents could face a maximum fine of \$50, which would be waived if they purchased or rented a helmet before their court appearance.
- → Child bike passengers, ages five through 13, are required to wear bicycle helmets.
- → Children ages one through four are required to wear bicycle helmets and ride in secure safety seats when they are passengers on bikes. This law also prohibits adults from carrying infants under one year of age as bicycle passengers.
- → It is illegal to wear earphones plugged into a radio or tape player while riding a bicycle. For safe riding you must have complete concentration on the sights and sounds around you.
- → Bicycle accidents in which a person is killed or seriously injured must be reported to the Commissioner of Motor Vehicles within 10 days. If you are physically incapable of making a report within 10 days, you must do it immediately upon your recovery.

Prepared By P.C.G.





Town of Amherst

BIKE & **EXERCISE** PATHS

Amherst Canalway Trail Ellicott Creek Trailway

Hopkins Road Boardwalk and Trail I-990 Trailway

> **Inter-Campus Bikeway Walton Woods Path**

Robert Anderson

Superintendent of Highways